THE BHAWANIPUR EDUCATION SOCIETY COLLEGE



5 Lala Lajpat Rai Sarani, Kolkata - 700 020 Phone : 4019-5555 • Fax : 91 33 2281 4275 Email : info@thebges.edu.in Website : www.thebges.edu.in

ANALYSIS OF 2022-23 STUDENT FEEDBACK

- 1. Student feedback indicates that more than 90% of students find the following to be satisfactory:
 - a. Teachers are regular and punctual in class (94% of students believe)
 - b. The classroom facilities are good. (95% of respondents said)
 - c. The overall quality of the college regarding the Teaching-Learning process, Infrastructure and student support services is good. (93% of students remarked)
 - d. 94% of respondents agreed that the safety and security of students have been ensured by the college.
- 2. Syllabus coverage as prescribed by the University of Calcutta, library facilities, technological support, and student-teacher relationships have been found to be quite adequate by above 90% of the respondents.
- 3. 93% felt that the overall learning environment in the college is good.
- 4. 90% of the respondents found the Laboratories are equipped with the latest apparatus and properly maintained.
- 91% of the respondents felt that Technological support (use of teaching aids, models, PPT, films, etc.) is optimal.
- 6. Almost 92% of respondents found Sports and Canteen infrastructure are good.
- 7. 92% stated that the number of value-added courses available would increase their chance of employability.
- 8. 94% of the respondents felt that College gives Importance to co-curricular and extracurricular activities. But around 6% of students (respondents) indicated that the extracurricular activities were not adequate.
- 9. 90% of respondents found the college's administrative offices are efficient and student friendly.
- 10. 92% of students find the college washrooms are clean and well-maintained.

S. Ghngofadhyny Dr. Subhabrata Ganguly Teacher in Charge The Bhawanipur Education Society College

DINATOR, IQAC

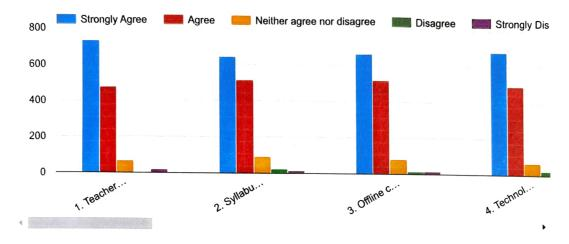
THE B

The Bhawanipur Education Society College -STUDENTS' FEEDBACK FORM 22-23

1,294 responses

Survey Questionnaire

Copy



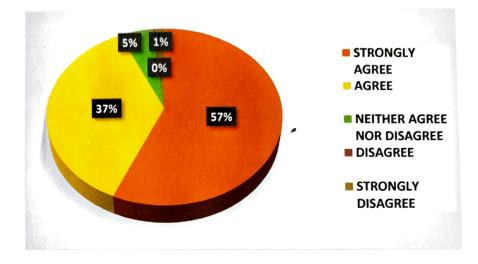
This content is neither created nor endorsed by Google. Report Abuse - Terms of Service - Privacy Policy

Google Forms

1/2

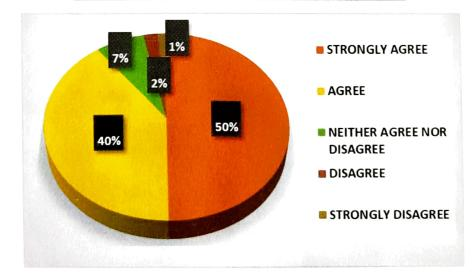
%age **Total Responses** 57 733 STRONGLY AGREE 475 37 AGREE 5 NEITHER AGREE NOR DISAGREE 66 0 3 DISAGREE 17 1 STRONGLY DISAGREE 1294 TOTAL RESPONSES

1. Teachers are regular and punctual in class.



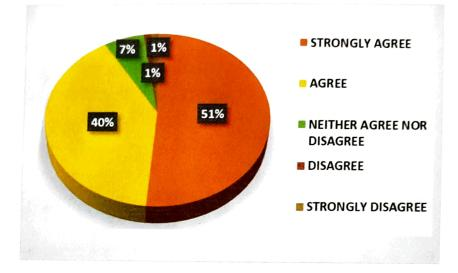
2. Syllabus Coverage as prescribed by the University is adequate.

	Responses	%age
STRONGLY AGREE	646	50
AGREE	516	40
NEITHER AGREE NOR DISAGREE	91	7
DISAGREE	26	2
STRONGLY DISAGREE	15	1
TOTAL RESPONSES	1294	



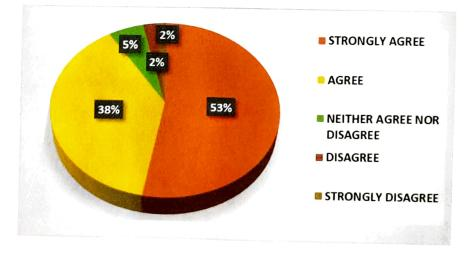
3. Offline class delivery was adequate.

	Responses	%age
STRONGLY AGREE	663	51
AGREE	519	40
NEITHER AGREE NOR DISAGREE	81	6
DISAGREE	16	1
STRONGLY DISAGREE	15	1
TOTAL RESPONSES	1294	



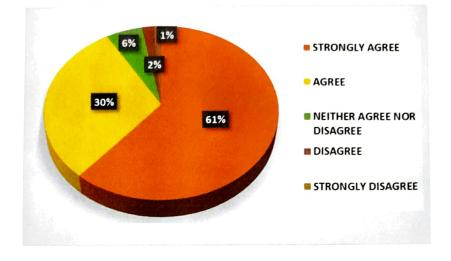
4. Technological support (use of teaching aids, models, PPT, films etc.) is optimal.

	Responses	%age
STRONGLY AGREE	682	53
AGREE	495	38
NEITHER AGREE NOR DISAGREE	70	5
DISAGREE	26	2
STRONGLY DISAGREE	21	2
TOTAL RESPONSES	1294	



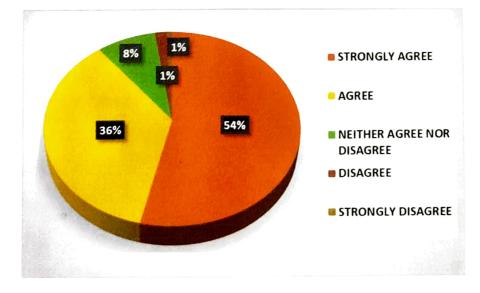
5. Library facilities are adequate.

	Responses	%age
STRONGLY AGREE	792	61
AGREE	393	30
NEITHER AGREE NOR DISAGREE	71	5
DISAGREE	23	2
STRONGLY DISAGREE	15	1
TOTAL RESPONSES	1294	



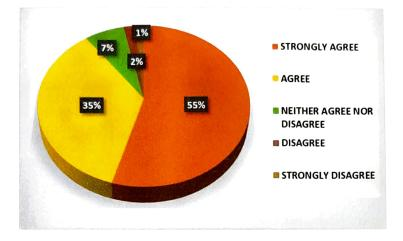
6. Laboratories are equipped with latest apparatus and properly maintained.

	Responses	%age
STRONGLY AGREE	695	54
AGREE	463	36
NEITHER AGREE NOR DISAGREE	105	8
DISAGREE	21	2
STRONGLY DISAGREE	10	1
TOTAL RESPONSES	1294	



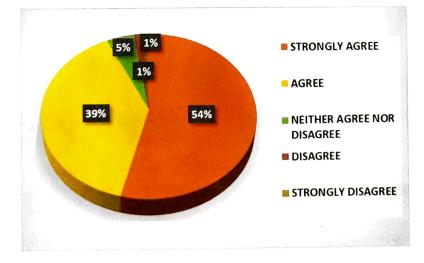
7. Student-teacher relationship in your department is satisfactory.

	Responses	%age
STRONGLY AGREE	706	55
AGREE	459	35
NEITHER AGREE NOR DISAGREE	86	7
DISAGREE	24	2
STRONGLY DISAGREE	19	1
TOTAL RESPONSES	1294	



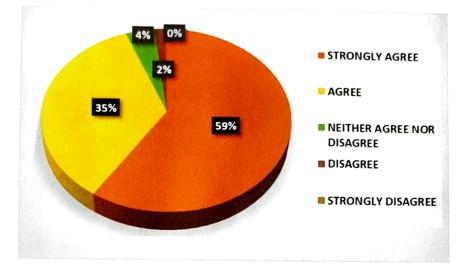
8. Overall learning environment is good

	Responses	%age
STRONGLY AGREE	699	54
AGREE	506	39
NEITHER AGREE NOR DISAGREE	58	4
DISAGREE	19	1
STRONGLY DISAGREE	12	1
TOTAL RESPONSES	1294	



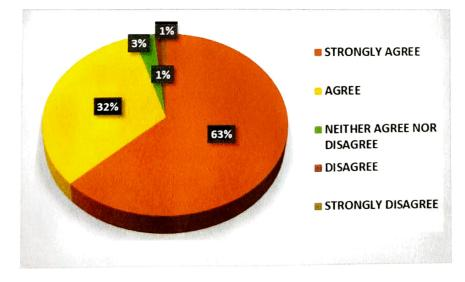
9. You feel you are in a safe and secure environment in college

	Responses	%age
STRONGLY AGREE	764	59
AGREE	453	35
NEITHER AGREE NOR DISAGREE	54	4
DISAGREE	19	1
STRONGLY DISAGREE	4	0
TOTAL RESPONSES	1294	



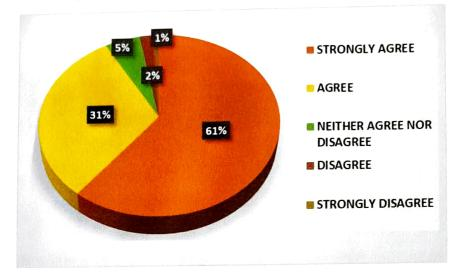
10. Classroom facilities are good.

	Responses	%age
STRONGLY AGREE	815	63
AGREE	418	32
NEITHER AGREE NOR DISAGREE	39	3
DISAGREE	12	1
STRONGLY DISAGREE	10	1
TOTAL RESPONSES	1294	



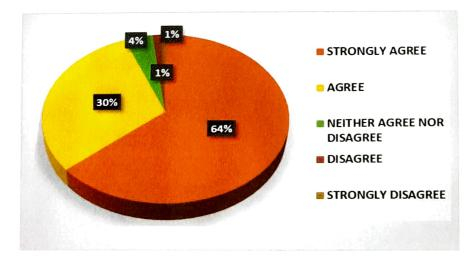
11. Sports and Canteen infrastructure are good.

	Responses	%age
STRONGLY AGREE	787	61
AGREE	403	31
AGREE NEITHER AGREE NOR DISAGREE	67	5
DISAGREE	24	2
STRONGLY DISAGREE	13	1
TOTAL RESPONSES	1294	



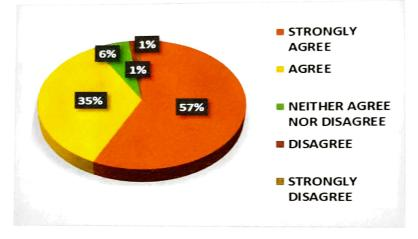
12. The college gives Importance to co-curricular and extracurricular activities

	Responses	%age
STRONGLY AGREE	824	64
AGREE	393	30
NEITHER AGREE NOR DISAGREE	53	4
DISAGREE	16	1
STRONGLY DISAGREE	8	1
TOTAL RESPONSES	1294	



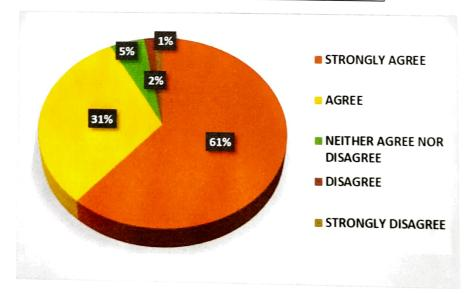
13. The college has a number of value-added courses to make the students employable.

	Responses	%age
STRONGLY AGREE	739	57
AGREE	448	35
NEITHER AGREE NOR DISAGREE	78	6
DISAGREE	17	1
STRONGLY DISAGREE	12	1
TOTAL RESPONSES	1294	



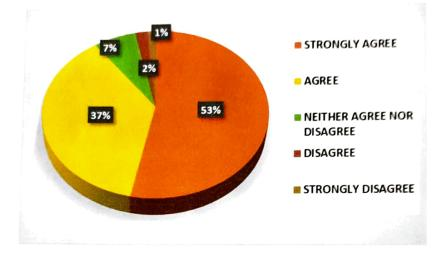
14. Toilets / Washrooms are clean and properly maintained.

	Responses	%age
STRONGLY AGREE	791	61
AGREE	405	31
NEITHER AGREE NOR DISAGREE	64	5
DISAGREE	18	1
STRONGLY DISAGREE	16	1
TOTAL RESPONSES	1294	



15. The college's administrative offices are efficient and student friendly.

	Responses	%age
	687	53
STRONGLY AGREE	477	37
AGREE	86	7
NEITHER AGREE NOR DISAGREE		2
DISAGREE	25	2
STRONGLY DISAGREE	19	1
TOTAL RESPONSES	1294	



16. The overall quality of College regarding Teaching – Learning process, Infrastructure and Students support services is good

	Responses	%age
STRONGLY AGREE	737	57
AGREE	462	36
NEITHER AGREE NOR DISAGREE	67	5
DISAGREE	18	1
STRONGLY DISAGREE	10	1
TOTAL RESPONSES	1294	

